

The Rebuild Forward Work Programme

CCG Christchurch – 26th June 2013 Peter Cunningham

Overview



- MBIE role in support of CERA
- Scale of the rebuild programme
- Canterbury forward work programme
- Proposed Centre of Procurement Expertise



What's happened

- July 2012 established MBIE support programme to CERA
- Procurement is one of 7 workstreams
- 2 parts to offer: Canterbury Procurement Forum & CoE
- Canterbury Procurement Forum established November 2012
- 3 meetings now held
- Centre of Expertise concept developed and consulted on
- Now established MBIE resourced, hosted by CERA for ALL



The rebuild challenge: progress update

building value

From the Canterbury Procurement Forum meetings:

- Transparency around the forward work programme
- Sequencing & prioritisation of projects
- Risk mitigation measures
- Continuity of resources labour & materials
- BAU won't work seeking alternate procurement & engagement options
- Procurement needs to change including how clients go to market
- Using learning to date & manage the rebuild smarter

What we've been collecting



Based on client intentions:

Aggregate project data

On projects over \$10m:

- Treasury business case sign off
- Engagement with market
- Application for consents
- Design: start and end
- Construction: start and end

Forecast vs. Actual

Clients providing data



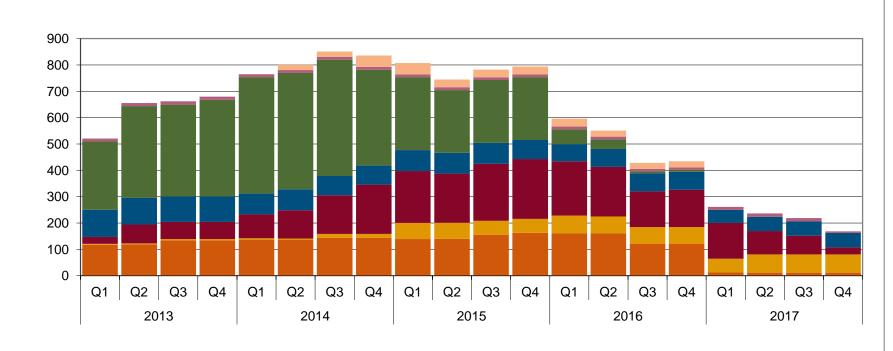
- Lyttelton Ports, CIAL
- Christchurch City Council ,Waimakariri DC, Selwyn DC
- Ministry of Justice, Ministry of Education, NZTA
- Canterbury DHB
- CCDU, SCIRT
- PMOs Fletcher, Hawkins, Arrow International, MWH Recovery
- Don't have data from:
 - Universities and Polytechs this is coming
 - Large commercial developers

Construction Expenditure per Quarter (in \$mil)



Intentions by major client type

Construction Projections by Type of Construction



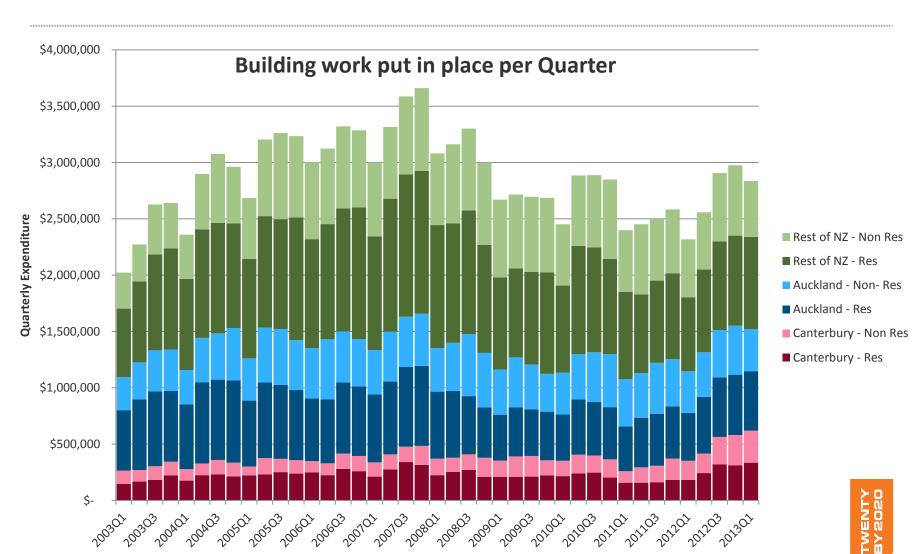
Quarter





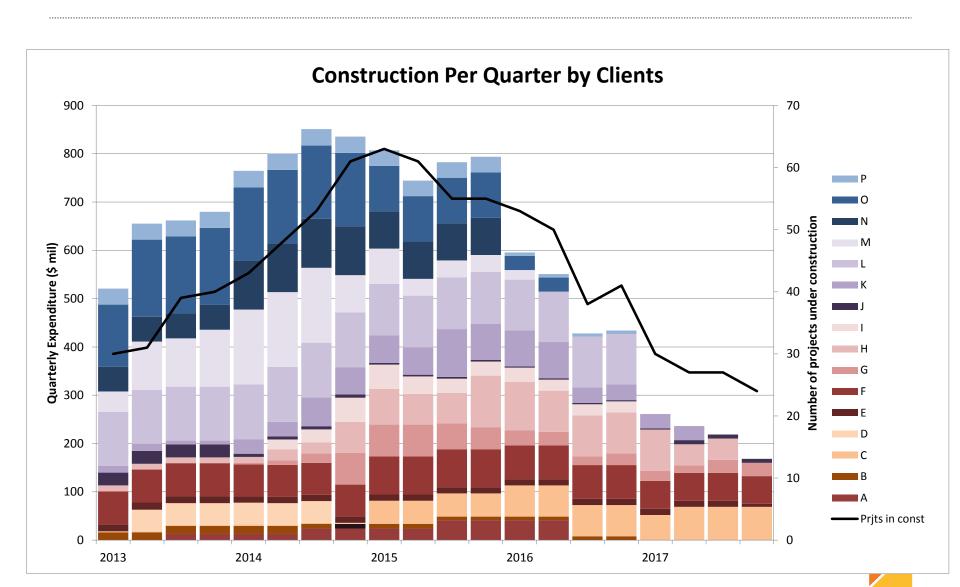
Historical delivery data: Stats NZ

building value



Projects over \$10m: pipeline of work by client

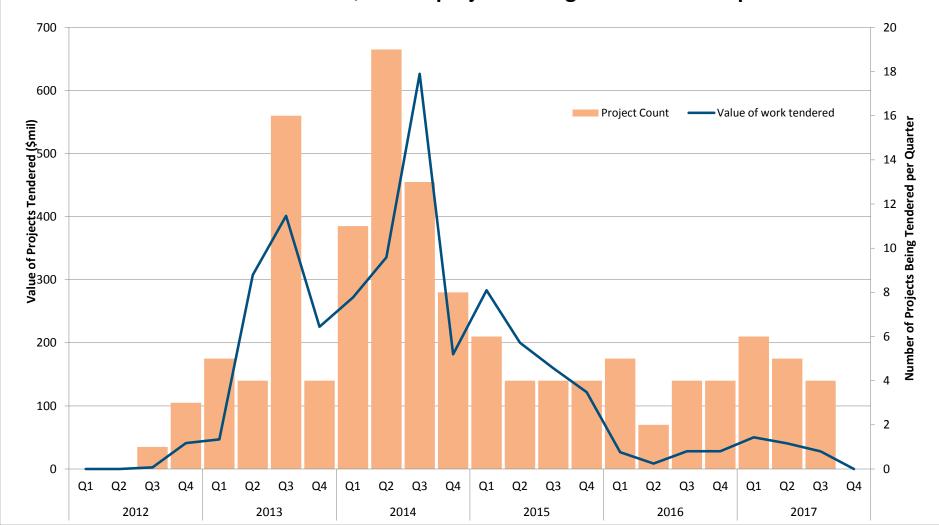




Projects over \$10m: tender



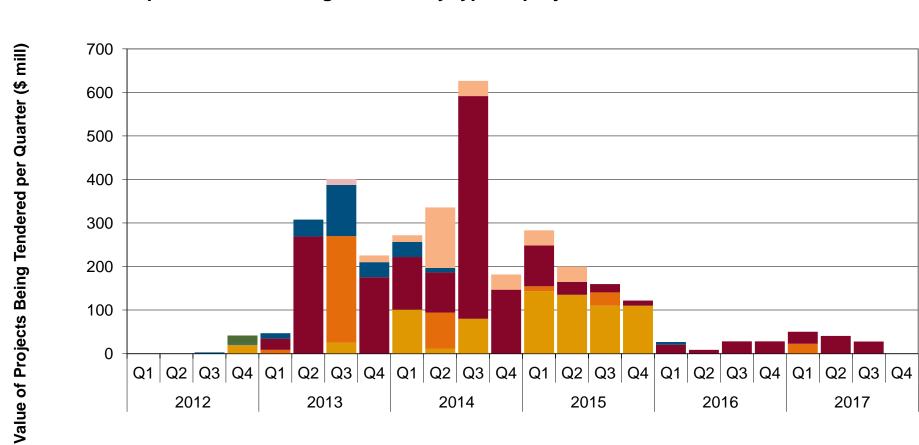
Value and number of >\$10 mill projects being tendered each quarter




Projects over \$10m: tender



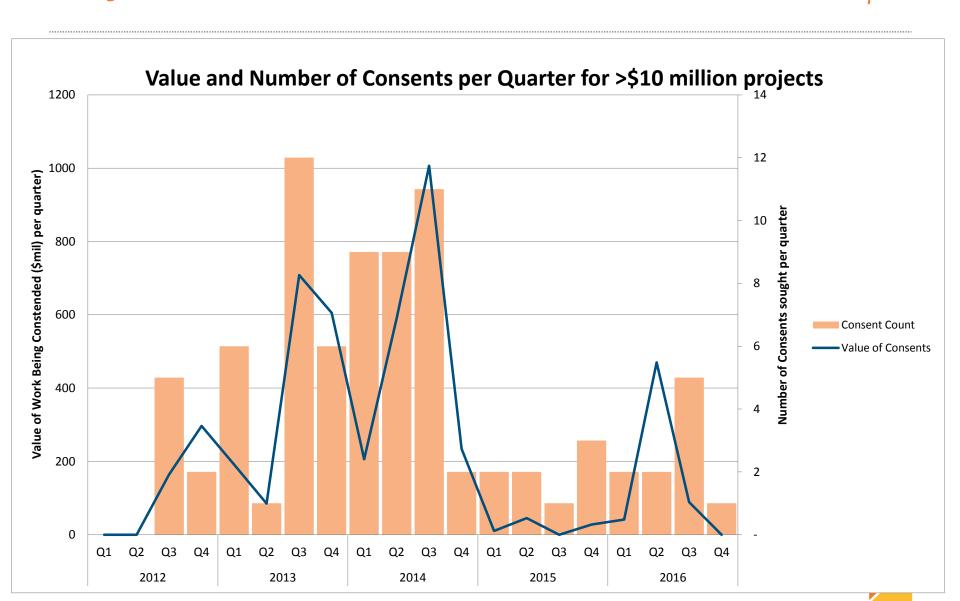






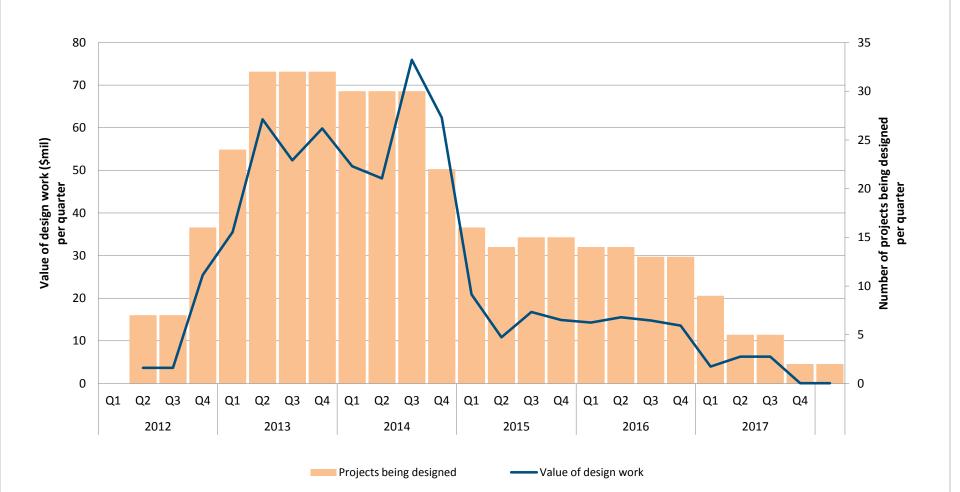


Projects over \$10m: consents



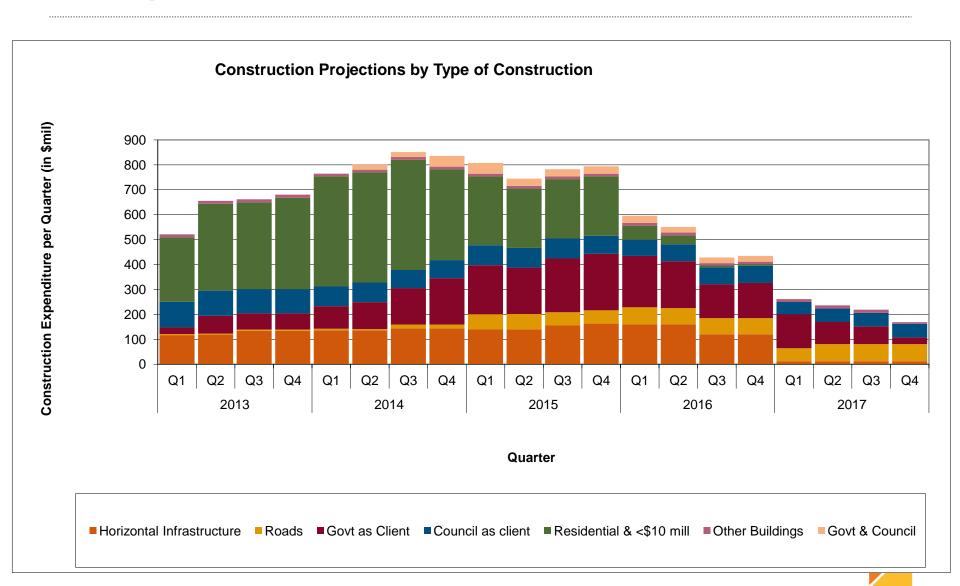
Projects over \$10m: Design projections building value

Number and value of >\$10 mil Projects Being Designed by quarter





Putting the numbers into context



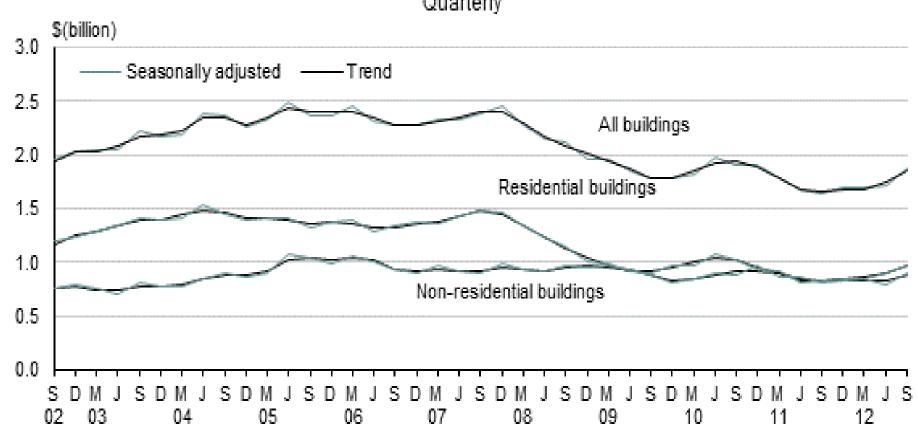
Putting the numbers in context: Nationally



Building work put in place

Seasonally adjusted and trend values at September 1999 quarter prices

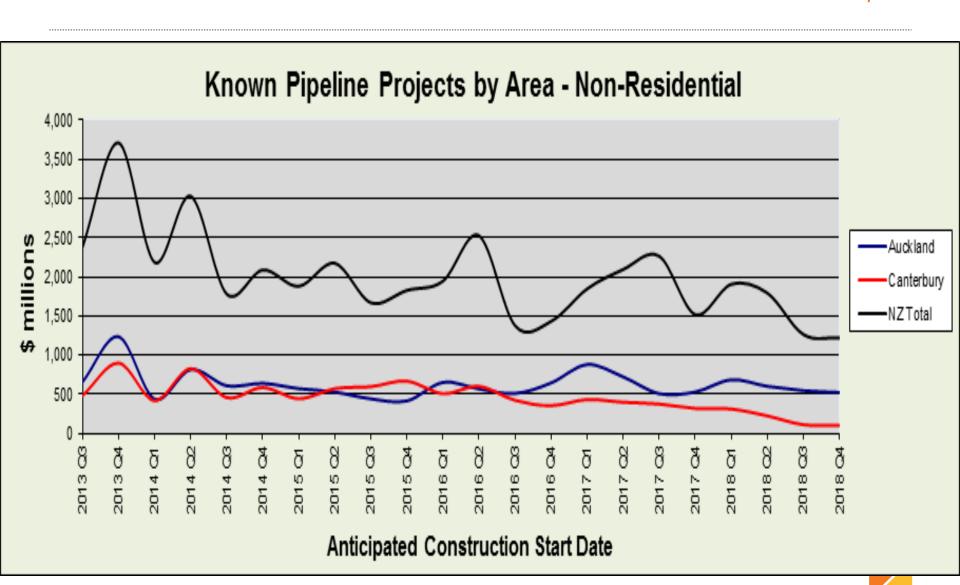
Quarterly



Source: Statistics New Zealand



National Pipeline curve - DRAFT



Caveats



- This is an underestimate of the pipeline
 - Missing data mainly central and local government data
 - Insufficient information on timing to schedule
 - Assumptions will create errors and potentially smooth too much
 - converting annual or monthly data to quarterly
 - For design if not provided (and not complete or design build procurement)
 - For <\$10m projects
- Based on client intentions
 - Data collected from individual clients regarding rebuild intentions
 - Data presented as reported by clients
 - Data is subject to optimism bias



The Opportunity - Centre of Expertise

building value

- Evidence & market intelligence
- Education & upskilling
- Influencing decision makers/influencers
- The Forum bringing people together
- Role of occassional & SME clients
- Existing Government rules
- Specialist themes BIM, Whole of life, etc
- NOW ESTABLISHED MBIE resourced; CERA hosted; for ALL clients





Further information & contact

And finally, a Market Information Day

Peter Cunningham – peter.cunningham@mbie.govt.nz

Tel: +64 2195 3500